

e-corder 410 (Model ED410)



- Turns your PC or Macintosh into a precision data recorder
- No programming required plug and play installation
- Powerful on-line and off-line analysis
- Continuous recording up to 100 000 samples/s
- ullet Independently selectable input ranges ± 20 mV to ± 10 V
- 16 bit A/D resolution
- Bipolar output for pulse and waveform generation
- Trigger input TTL or contact closure
- USB 2.0 and 1.1 compliant

Description

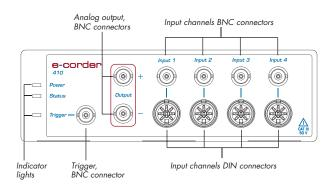
The e-corder 410 is a high performance four channel data recording and analysis system. It records analog signals from a wide variety of transducers and instruments, as well as from eDAQ Amps and Pods. It features four programmable differential input amplifiers and can record 16 bit resolution data directly to your PC at speeds of up to 100 000 samples/s via the computer USB interface. A built-in software controlled analog output, provides basic pulse and waveform generation.

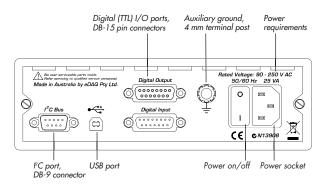
Computer System Compatibility

e-corder is compatible with the following computers:

Windows 2000, XP or Vista. Systems with a minimum of 128 MB RAM and USB port.

 \mbox{MacOS} X or later. Systems with minimum 128 MB RAM and USB port.





Applications

The **e-corder** is ideal for the recording and analysis of experimental signals in physical science applications. Absolutely no programming is required and the powerful on-line and off-line analysis functions allow results to be quickly extracted from the recorded data. The system can be used to replace paper based chart recorders and data acquisition cards in applications such as Electrochemistry, Kinetics, Chromatography, Acoustics, Optics, Materials Testing, Engineering, and Thermal Analysis.

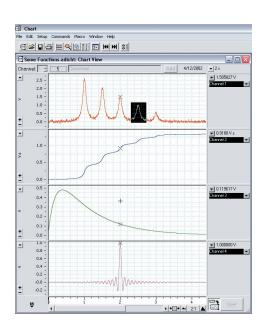
Software

Chart[™] and Scope[™] software is shipped with every **e-corder** for both Windows and Macintosh.

ChartTM – lets you use you computer as a multichannel strip chart recorder, polygraph and digital voltmeter.

Scope TM – lets you use your computer as a two-channel storage oscilloscope, or XY plotter.

Specialist software and analysis extensions are also available for use with **e-corder** units.



Main Chart window (Windows XP). All software has a user friendly interface and does not require additional programming to develop applications.

Specifications

Analog Inputs	
Number of Input channels:	4 (BNC or 8-pin DIN)
Input configuration:	Single-ended (BNC) or differential (DIN)
Amplification range:	±20 mV to ±10 V full scale in 9 steps Range Gain ±10 V 1 ±5 V 2 ±2 V 5 ±1 V 10 ±0.5 V 20 ±0.2 V 50 ±0.1 V 100 ±50 mV 200 ±20 mV 500
Maximum input voltage:	±50 V
Input impedance:	~1 MΩ 47 pF @ DC
Anti-aliasing filter:	25 kHz
Frequency response (-3 dB):	25 kHz @ all ranges
DC drift:	Software corrected zero
CMRR (differential):	105 dB @100 mV range
Channel crosstalk:	less than -90 dB
Input noise:	<2.4 μV _{rms} referred to input
Pod Connectors	1
Connector type:	8-pin DIN
Supply voltage:	±5 V regulated
Maximum current:	50 mA per Pod port
Communications:	2 wire I ² C
Signal input:	Differential or single-ended analog inputs
Sampling	
ADC resolution:	24 bit hardware 16 bit Chart and Scoipe software 16 – 24 bits EChem and PowerChrom software
Linearity error:	±0.1%
Maximum sampling rates:	100 kHz/channel
Available sampling rates:	12/h to 100 kHz using Chart software 2 Hz to 100 kHz using Scope software
Output Amplifier	J. Compression C.
Output configuration:	Bipolar
Output resolution:	16 bits
Maximum output current:	20 mA continuous
Output impedance:	0.01 Ω typical
Slew rate:	2.3 V/µs
Settling time:	5 µs (10 V step on 10 V range)

Output range:	±200 mV to ±10 V (software-selectable)	
	Range (V) Resolution (μV) ±10 312.5 ±5 156.5 ±2 62.5 ±1 31.25 ±0.5 15.625 ±0.2 6.25	
Output Zero error	<0.5 mV	
External Trigger		
Trigger mode:	TTL level (non-isolated) or contact closure (isolated) software selectable.	
Trigger threshold:	2.0 ± 0.25 V	
Hysteresis:	0.6 V typical	
Maximum input voltage:	±12 V	
Minimum detectable event:	3 µs	
Microprocessor and Data Co	mmunication	
CPU:	Freescale DSP56858	
RAM:	4 Mbit SRAM	
ROM:	1 Mbit flash ROM	
Data communication:	USB 2.0 or 1.1 compliant (up to 480 Mbits/s)	
Expansion Ports		
I ² C expansion port:	Power and control bus for eDAQ Amps (maximum of 500 mA).	
Physical Configuration		
Dimensions (w \times h \times d):	200 x 65 x 250 mm (7.9" x 2.6" x 9.8")	
Weight:	2 kg (4.41 lb)	
Operating voltage:	90 to 250 V AC 50/60 Hz	
Nominal power needs:	<18 VA (including eDAQ Amps and Pods attached). <50 mA @ 240 V or <100 mA @ 115 V)	
Operating conditions:	0 to 40 °C 0 to 90% humidity (non-condensing)	
eDAQ Pty Ltd reserves the right to alter these specifications at any time.		

WARRANTY: eDAQ Hardware units are supported by a one year warranty

